# Datasheet UltraLift E



### At A Glance



3:1 WLL - safely lift ferrous material



Lifts up to 1000kg (2200lb) Flat Plate



Lifts up to 300kg (660lb) Round Bar




Lever to manually Switch 'On' and 'Off'



Switch has Locking Safety Mechanism

Our UltraLift E lifter range is a performance lifter for safely lifting ferrous plate and round bar, with a 3:1 WLL design and a Locking Safety Mechanism for the manual lever to make the lift safer.

The performance of these units is always application specific. Never exceed the WLL (Working Load Limit) - formerly the SWL (Safe Working Load). The Safety Factor for lifting is 3:1 for this range. Always use LOLER, PUWER, ASME B30.20 and H&S advice.



 $The \ Ultra Lift \ E \ range \ is \ used \ to \ lift \ ferrous \ sheets \ and \ ferrous \ round \ bar. \ Depending \ on \ the \ version, \ the \ Ultra Lift \ E \ can \ be \ used \ on \ minimum \ ferrous \ plate \ thickness \ from \ plate \ p$ 7.5mm thick (bearing in mind that the thinner the plate the less the holding force achieved will be). For safely lifting thinner plate and sheet, please use the UltraLift TP range. The WLL varies from up to 100kg (220lb) for the ULE0100 rising to up to 1000kg (2200lb) for the ULE1000 when used on ferrous flat plate. The WLL varies from up  $to 30 kg (66 lb) for the ULE 0100 (80 mm maximum diameter) \ rising to up to 300 kg (660 lb) for the ULE 1000 (180 mm maximum diameter) \ when used on ferrous round bar to 300 kg (660 lb) for the ULE 1000 (180 mm maximum diameter) \ when used on ferrous round bar to 300 kg (660 lb) for the ULE 1000 (180 mm maximum diameter) \ when used on ferrous round bar to 300 kg (660 lb) for the ULE 1000 (180 mm maximum diameter) \ when used on ferrous round bar to 300 kg (660 lb) for the ULE 1000 (180 mm maximum diameter) \ when used on ferrous round bar to 300 kg (660 lb) for the ULE 1000 (180 mm maximum diameter) \ when used on ferrous round bar to 300 kg (660 lb) for the ULE 1000 (180 mm maximum diameter) \ when used on ferrous round bar to 300 kg (660 lb) for the ULE 1000 (180 mm maximum diameter) \ when used on ferrous round bar to 300 kg (660 lb) for the ULE 1000 (180 mm maximum diameter) \ when used on ferrous round \ bar to 300 kg (660 lb) for the ULE 1000 (180 mm maximum diameter) \ when used on ferrous round \ bar to 300 kg (660 lb) for the ULE 1000 (180 mm maximum diameter) \ when used \ when$ (diameter limits apply for each version). Please note that the WLL varies with sheet thickness and with diameter. These figures are based on lifting high quality mild steel of the stated sheet thickness or diameter with no air gap in the way (see table on next page for further details). The Lifting Performance achieved is application specific.

Maintain Health & Safety at all times. Perform a small safety lift first. Lifting performance could vary depending on the application. Performance will vary with air gap, steel shape (steel thickness and/or diameter), steel type (permeability), surface finish and temperature. Lift loads vertically with load not unbalanced, avoiding any sudden movements. Thinner and wider materials may bend/flex risking peel and lift failure - use spreader beams for wider loads and for loads that bend/flex. Do not use any lifter if it appears to be damaged. Inspect the lifter at least annually. We can inspect and service/repair our Lifters for you.

## Benefits

- No Power Supply required
- 3:1 Safety Factor for lifting
- Lifts Ferrous Plate up to 1000kg (2200lb)
- Lifts Ferrous Round Bar up to 300kg (660lb)
- · Locking switch handle safety mechanism

### Performance

Magnetic Performance

Up to 1000kg (2200lb) WLL

(value varies with thickness and/or diameter) - see next page

Magnet Type

Permanent Magnet Lifter

Temperature Range

-10°C to +40°C (14°F to +104°F)

## Suitability

**Suitable Products** 

Ferrous materials (e.g. mild steel)

Suitable Location

Example - factory shopfloor / production line

## Materials

Magnetic Material

Proprietary Permanent Magnet grade material

Other Parts

Various, including Mild Steel, Aluminium, Plastic

### Maintenance

- As part of LOLER, PUWER, ASME B30.20 and H&S advice, you need to regularly inspect Lifters to ensure they are not damaged and are suitable for lifting the parts
- · Annual inspection is a minimum requirement
- We can inspect and service / repair our Lifters for you

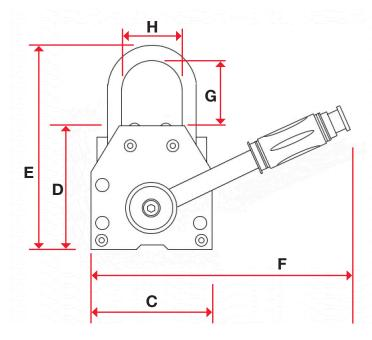
### Alternatives

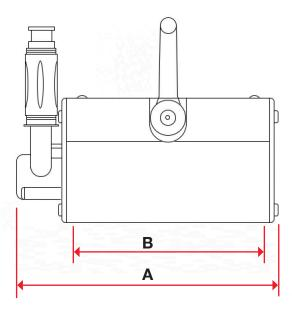
- UltraLift+ (maximum safety lifting) for thicker ferrous plate and round bar
- UltraLift LM for thicker ferrous plate & round bar (with 90° lift frame variant)
- UltraLift TP for thinner ferrous plate



# **Datasheet** UltraLift E







Product Number	A	В	Dim C	nensio D	ons (r E	nm) F	G	Н	Self Weight (kg)	Flat Plate/ Section WLL* (kg)	Flat Plate/Section Minimum Thickness (mm)	Maximum Material Length (mm)	Round Bar WLL* (kg)	Round Bar Maximum Diameter (mm)	Units per Pack
ULE0100	131	91	65	75	124	185	45	32	3	100	7.5	1000	30	80	1
ULE0300	202	157	95	95	169	253	63	46	10	300	10	1500	90	100	1
ULE0600	265	213	116	116	222	223	92	59	20	600	12.5	2000	180	140	1
ULE1000	320	266	145	148	216	342	105	81	39	1000	15	2500	300	180	1

\* Please note that the Working Load Limit (WLL) is now used instead of Safe Working Load (SWL). The Lifting force values shown include the 3:1 safety factor and have been based on using thick high magnetic permeability steel with no air gaps. Air gaps, thinner materials and materials with lower magnetic permeability can all reduce the pull force a lifter can actually achieve. Please note that the achievable pull force is reduced when lifting thinner mild steel plate. Please note that the diameter of the round bar can affect the amount of lift that can be achieved. You must follow  $LOLER, PUWER, ASME\ B30.20\ and\ H\&S\ advice.\ You\ should\ always\ check\ for\ a\ downrate, factor\ in\ any\ downrate\ to\ then\ perform\ a\ safety\ lift,\ lift,$ perform a full lift only after a successful safety lift.

For further assistance, please contact sales@eclipsemagnetics.com

Although we have made every attempt to provide accurate information, we do reserve the right to change any of the information in this document without notice.

We cannot accept any responsibility or liability for any errors or problems caused by using any of the information provided.

Conversions Guide:-

1kg ≈ 2.204lb ≈ 9.806N

1lb ≈ 0.453kg ≈ 4.448N

 $1N \approx 0.101$ kg  $\approx 0.224$ lb

10mm  $\approx 0.393$ in ( $\approx 25\%4$ in)

1in ≈ 25.4mm

(the above conversion values are rounded down)



