

Installation & Technical Manual

September 2019 Revision 3.1



It is imperative that the contents of this manual are read and understood by all potential users of the fall protection system. The contents of this manual are intended as a reference guide for operatives that have received the relevant training for using the fall protection system.

This Manual contains safety information and instructions for installing the Weight Angel Safety system and should be stored in an area where it is accessible to installers and layout designers of the system.

Continued improvement and advancement of product design may have caused changes to the current Weight Angel Safety System, which are not included in this Manual.

Whenever a question arises regarding the Weight Angel, or this Manual, please consult the Bettersafe International website at www.bettersafeinternational.com for the latest available information.

Testing and Conformity

Weight Angel complies with the current standards and requirements:

• CE to EN 795 Type E

WARNING!

- This manual is invalid if any unauthorised alteration has occurred.
- Unauthorised use of this manual may lead to prosecution
- This manual was, to the best of our knowledge, correct at its date of issue.
- It is the user's responsibility to ensure that all subsequent authorised amendments are incorporated and that the manual is to the current issue status.
- A manual that is not to the latest issue status is invalid and must not be used.

Weight Xngel

IMPORTANT SAFETY INFORMATION

Do not install the Weight Angel Safety System unless you have read and understand the instructions and warnings in all Manuals and have been authorised by Bettersafe International to do so.

- Work at Height should not be attempted by a "lone" worker
- All fall protection systems are subject to an annual test and inspection.
- This is required under EN795 and PPE Regulations
- Before each use, all preliminary inspections should be carried out as stated in their end user training.
- The manual is NOT intended as a substitute for training.
- Failure to follow the instructions or heed the warnings or improper operation could result in injury or death. WARNING: You must consult your doctor if there is any reason to doubt your fitness to safely absorb the shock from a fall arrest. Age and fitness levels have implications on a worker's ability to withstand falls. Pregnant women or minors must not use the system under any circumstances.
- Users must be capable of lifting 24kg safely. Muscular Injury from lifting not in accordance with local Manual Handling regulations is possible.
- Do not tamper with or make any alterations to the Weight Angel Safety System.
- The Weight Angel Safety System shall not be used outside its limitations as described in this Manual, or for any purpose other than that for which it is intended.
- The operation and maintenance of the Weight Angel Safety System must comply with the work safety laws of the jurisdiction in which it is used. Compliance may include the requirement for a Risk Assessment or Fall Hazard Survey Report.
- Only competent individuals who have been given appropriate training (or who are under the immediate responsibility of a proficient supervisor) should use this safety equipment. In addition, the user must also be aware of the characteristics, application limits and consequences of the incorrect use of the equipment.
- A full body harness suitable for fall-arrest is the only acceptable body holding device that can be used with the Weight Angel Safety System.
- Suitable Fall Arrest or Restraint equipment tested to the relevant CE standard must be used to connect the harness to the Weight Angel to limit the load to 6kN per user.
- Operators must carry out a Pre-Use Check of the equipment to ensure that it is in a serviceable condition and operates correctly before it is used.
- It is essential for safety that equipment is withdrawn from use immediately should any doubt arise about its condition for safe use.
- Do not remove the labels from the Weight Angel Safety System.
- Do not tamper with or alter the Weight Angel in any way unless instructed to do so by the manufacturer or authorised representative.
- For protection of one person only.
- A rescue plan shall be in place to deal with any emergencies that could arise during the work
- SHARP EDGES: Avoid working where the connecting subsystem (i.e. full body harness, lanyard, self-retracting lifeline etc.) or other system components will be in contact with, or scrape against, unprotected sharp edges. If it is unavoidable to use the System near sharp edges, ensure adequate protection against cutting is provided by using a heavy pad (or similar) whilst working over the exposed sharp edge.
- SWING FALLS: Swing falls occur when the anchorage point is not directly above the point where a fall occurs. The force of striking an object while swinging can be great and may cause serious injury. Also in a swing fall situation, the total vertical fall distance of the user may be greater than if the user had fallen vertically (directly below the anchorage point). Therefore, there will be an increase in the total free fall distance and the distance needed to arrest the fall will increase. Swing falls can be minimised by using an anchorage point, which is located directly above the user's working zone.



The Weight Angel Safety System is designed with the following limitations:

- Fall Arrest for one user.
- Maximum roof pitch of five (5) degrees
- The roof area must be capable of retaining the at least twice weight of the Weight Angel in the area required.
- Roofing Materials
 - Single Ply Membrane
 - Single Ply Bitumen Membrane with stone covering
 - Single Ply Membrane Bitumen
 - Concrete Deck
- Weather
 - Wet surfaces are tested
 - Dry surfaces are tested
- Edge Distance
 - No Parapet 1000mm
 - Parapet 600mm

- 1. The Weight Angel Safety System is suitable for use with the following products
 - i. Full Body Harness conforming to EN361
 - ii. Self Retracting Lifelines conforming to EN360 and sharp edge testing
 - iii. Adjustable Lifelines conforming to EN353
 - iv. Horizontal single span lifelines conforming to EN795 Class C
 - v. Rescue Equipment and Descent controllers conforming to relevant EN standards
- 2. The Weight Angel Safety System should only be used by a maximum of
 - Fall Arrest: one (1) user at any one time.
 - Fall Restraint: two (2) users at any one time.
- 3. Care should be taken to only use karabiners and hooks that will not interact with each other and cause forced roll out. A screw gate type karabiner is recommended.
- 4. Installation via the following instructions must be performed completely prior to use.
- 5. Before each use, the user must examine the equipment to ensure it is in perfect operating condition. It is important to check for deformation, corrosion, sharp edges and abrasive areas on the metal and absorbing parts of the system or component.
- 6. If the system or one of its components fails the above visual check, it should be immediately removed from service. Only competent and skilled persons may decide on the possibility of return to service and this permission should always be given in writing.
- 7. Prior to a fall arrest system being used, it is essential to check the clearance under the user's working zone to prevent a collision with an obstacle or the ground in case of fall.

System components

When components are required, please contact Bettersafe International quoting relevant part number from the list. Guidance is provided in the component explanatory notes. Orders should be sent to <u>orders@bettersafeinternational.com</u>

Amendments

- 1. Bettersafe International reserve the right to continually update their range of products and manufacturing processes, in the interests of reliability, durability and performance
- 2. In this respect, this installation and servicing manual will need occasional updating. Bettersafe International shall issue all registered holders the relevant amendments.
- 3. If in any doubt regarding the current Issue Status of a manual, please contact Bettersafe International.

Foreword

The nature of the following text is instructional on the installation attachment of the Weight Angel System. Selection of structural locations must be made by the competent Engineer in charge of the system installation. A competent engineer is defined as: -

'A person who has a recognised Structural or Civil Engineering qualifications, and who has had adequate previous installation experience.'

This manual does not automatically infer design approval to or for particular system configurations. This must be obtained from architectural or site authority as appropriate, before commencement of work.

Pre-requisite Installation requirements

Installation cannot take place until the following have been fully considered and completed.

<u>Site Plan</u>

A site plan must be drawn up to indicate the Weight Angel System configuration, to include: -

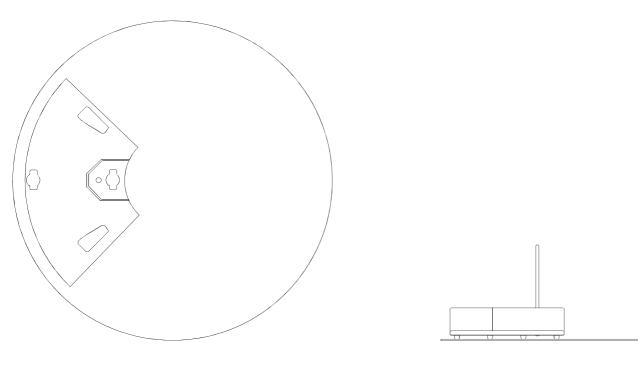
- Locations
- Extremities
- Entry / exit access points
- Roof surface angle
- Direction of Installation
- Obstacles.

Weight Nngel

Installation Process

Lay the mat in the location where the Weight Angel is required to be installed.

Insert the rod assembly into the base of the weight and lay on the mat. Repeat this for the 4 lower weights.



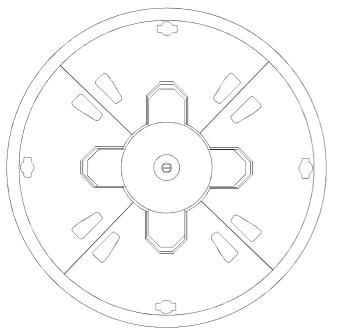
Weight Nngel

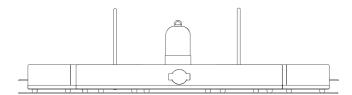
Process

Installation

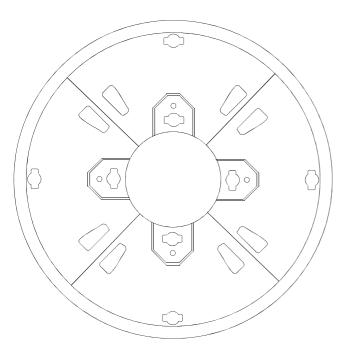
Use the Post mounting frame to locate and align the lower weights, then remove

the frame.





Stack the remaining 8 weights onto the bolt



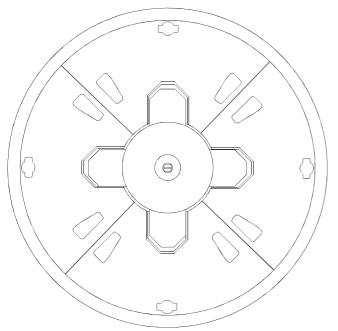
 0		Ω	
	\Box		
	\bigcirc		
	\bigcirc		

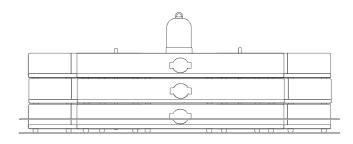


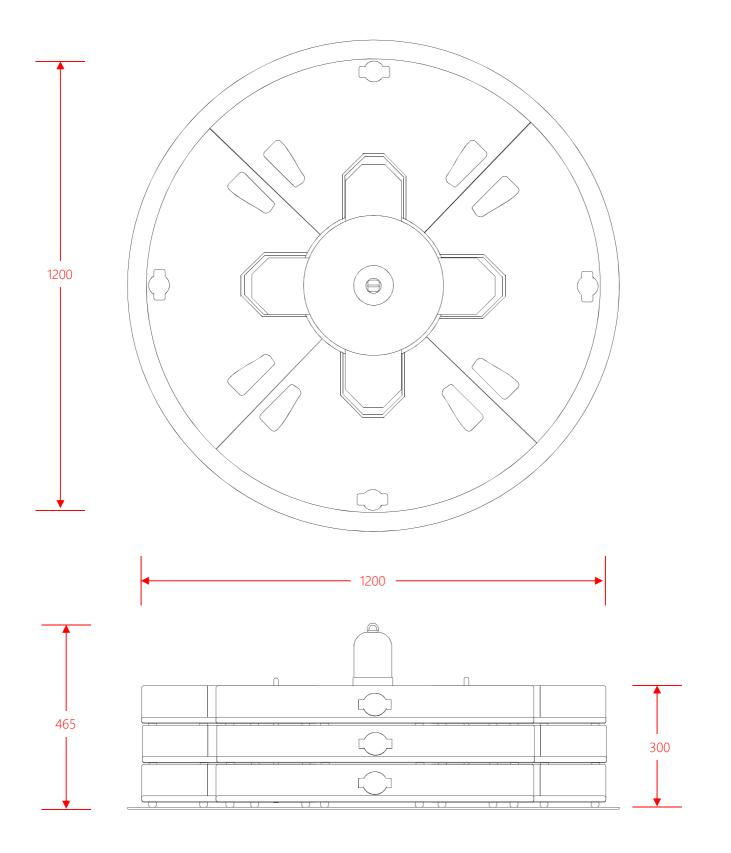
Installation Process

Place the post mounting frame onto the bolts, and secure with the supplied nuts

and washers.







Weight Mngel

Installation & Technical Manual September 2019 Rev 3.1

KEY SPECIFICATIONS

Weight	300 kg
Individual Weights	24 kg
Qty Weights	12 units
Weight of posts /supports	12 kg
Width	1200 mm
Height	465 mm
Made from Recycled Materials	

MATERIALS

Post	Polyurethane & SS316
Eye Ring	SS 316
Cover	Aluminium
Bolts	SS 316
Frame	Galvanised Steel

MATTING SPECIFICATIONS

Elastomer	Natural
Colour	Black
Quality	Commercial
Grade	N02
Hardness	70° shore a
S.G.	1.55g/cm ³
Tensile MPA	4
Elongation	300%
Tear strength	12 kg/cm
Compression set	43%
Abrasion resistance	48/0 mm ³
Operating temperature	-20° / +70° с

Weight Wingel



NETHERLANDS Azewijnseweg 12 SF 4214 KC Vuren UK Riverside, Mountbatten Way Congleton Cheshire, CW12 1DY

t | + 31(0) 183 820 280 t | + 44 (0) 1260 217 437

info@bettersafeinternational.com www. bettersafeinternational.com