- personal protective equipment must be withdrawn from use immediately when any doubt arise about its condition for safe use and not used again until confirmed in writing by equipment manufacturer or his representative after carried out the detailed inspection.
- personal protective equipment must be withdrawn from use immediately and destroyed when it have been used to arrest a fall.
- a full body harness is the only acceptable body holding device that can be used in a fall arrest system.
- in full body harness use only attaching points marked with big letter "A" to attach a fall arrest system. Marking like "A/2" or a half of "A" means the necessity of attaching a fall arrest system to both attaching points together simultaneously. It is strictly forbidden to attach a fall arrest system to the single attaching point marked "A/2" or a half of "A". See drawings below:

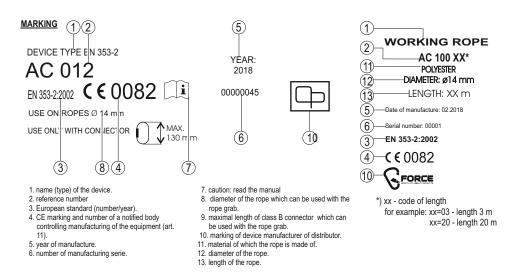


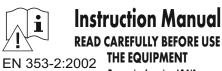
- the anchor device or anchor point for the fall arrest system should always be positioned, and the work carried out in such a way, as to minimise both the potential for falls and potential fall distance. The anchor device/point should be placed above the position of the user . The shape and construction of the anchor device/point shall not allowed to self-acting disconnection of the equipment. Minimal static strength of the anchor device/point is 10 kN. It is recommended to use certified and marked structural anchor point complied with EN795.
- it is obligatory to verify the free space required beneath the user at the workplace before each occasion of use the fall arrest system, so that, in the case of a fall, there will be no collision with the ground or other obstacle in the fall path. The required value of the free space should be taken from instruction manual of used equipment.
- there are many hazards that may affect the performance of the equipment and corresponding safety precautions that have to be observed during equipment utilization, especially:

- trailing or looping of lanyards or lifelines over sharp edges; - any defects like cutting, abrasion, corrosion; - climatic exposure: - pendulum falls; - extremes of temperature; - chemical reagents; - electrical conductivity.

- personal protective equipment must be transported in the package (e.g.: bag made of moisture-proof textile or foil bag or cases made of steel or plastic) to protect it against damage or moisture.
- the equipment can be cleaned without causing adverse effect on the materials in the manufacture of the equipment. For textile products use mild detergents for delicate fabrics, wash by hand or in a machine and rinse in water. Plastic parts can be cleaned only with water. When the equipment becomes wet, either from being in use or when due cleaning, it shall be allowed to dry naturally, and shall be kept away from direct heat. In metallic products some mechanic parts (spring, pin, hinge, etc.) can be regularly slightly lubricated to ensure better operation.

Other maintenance and cleaning procedures should be adhered to detailed instructions stated in the manual of the equipment. personal protective equipment should be stored loosely packed, in a well-ventilated place, protected from direct light, ultraviolet degradation, damp environment, sharp edges, extreme temperatures and corrosive or aggressive substances.





READ CAREFULLY BEFORE USE THE EQUIPMENT Rope grab ref. number: AC 012 CE0082 Rope grab ref. number: AC 012 Working rope ref. number: AC 100 XX

TIT

AC 012 is a guided-type fall arrester device on flexible anchorage guide.

The rope grab is sliding on Ø14 mm polyester rope. AC 012 is a component of personal protective equipment against falls from a height.

AC 012 guided-type fall arrester complies with EN 353-2. The AC 012 is the protection for the one person only.

BASIC EQUIPMENT

- Openable rope grab made of zinc plated steel.
- Connector class B (certified according EN 362). The maximal length of the connector which can be used with AC012 rope grab is 130 mm.
- Working rope (ø14 mm kernmantle polyester). The rope is ended with sewn loops equipped with thimbles.

Using the AC 012 fall arrester in connection with fall arrest system must be compatible with use instructions of the fall arrest systems and obligatory standards:

- EN361 for full body harness;
- EN362 for connectors
- EN795 for anchorages
- EN358 for work positioning systems.

SafetyLiftinGear.com Unit R1D Rockingham Gate Poplar Way West Cabot Park Bristol BS11 OYW Tel: 0808 123 69 69 Fax: 0117 9381 602 sales@safetyliftingegr.com

Notified body, at which the European certification was lissued and which supervises the production of the equipment: APAVE SUDEUROPE SAS - 8 rue Jean-Jacques Vernazza CS-60193 - 13322 MARSEILLE Cedex 16, France - No. 0082 PRODUCENT: PROTEKT, 93-403 LODZ, ul. Starorudzka 9, POLAND, TEL: (48 42) 680 20 83, FAX: (48 42) 680 20 93, www.protekt.com.pl

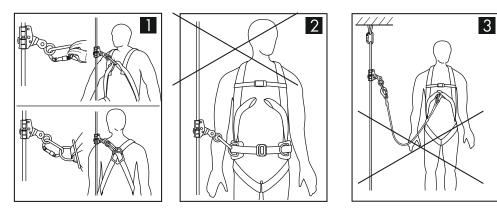
AC 012 top end of the working rope (the loop with the thimble) identity label of the working rope rope grab σ open/close fo button screw bolt Ο locking lever class B connector working rope ø14 mm bottom end of the working rope (the loop with the thimble)

GUIDED-TYPE FALL ARRESTER

ON FLEXIBLE ANCHORAGE LINE

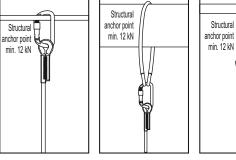
CONNECTING AC 012 ROPE GRAB TO THE SAFETY HARNESS

- AC 012 rope grab must be connected using class B connector to frontal or dorsal attachment point of full body harness. The full body harness must comply with EN361 pict.1.
- it is strictly forbidden to connect AC 012 rope grab to the work positioning belt pict. 2
- it is forbidden to add any additional element between rope grab's connector and attachment point of the harness pict. 3,



CONNECTING THE WORKING ROPE TO THE STRUCTURAL ANCHOR POINT

Attention! Structural anchor point should have static resistance min.12 kN. The shape of the structural anchor point should not let self-acting disconnection of the rope It is recommended to use certified and marked structural anchor point complied with EN 795.



Structural

INSTALLING THE ROPE GRAB ON THE WORKING ROPE

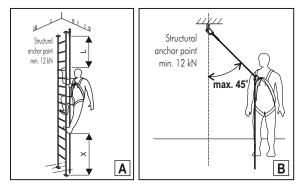
anchor point 1. Press the button min. 10 kN 2. Unscrew the bolt. 3. Open the walls. 4. Put the rope inside the bend of the wall. 5. Close the walls. 6. Press the button. 7. Tighten up the screw. The walls should be closed and ioined toaether. 8. Check the proper position of the rope grab on the rope: the arrow located on the device should be directed up to the upper end of the working rope attached to structural anchor point.

REQUIRED FREE DISTANCE BELOW WORKING LEVEL

• structural anchor point to which will be connected working rope should be situated above working position and should has static resistance min. 10kN. Free distance below the working surface depends on the length of the working rope under the worker - see the table and drawing A:

Length of the rope over the worker [m] - L	10	20	30	40	50
Free distance below the working surface [m] - X		4,60	6,00	7,40	8,80

- during horizontal moving of the worker, the working rope deflection from the vertical line up to 45° is allowed see the drawing B.
- it is necessary to keep minimal clearance of 3,2 m below the feet of the user to avoid collision with the ground or any construction in case of fall
 arresting. For the first meters the user may not be protected against hitting the ground and extra care should be taken when ascending or
 descending.



THE ESSENTIAL PRINCIPLES FOR USERS OF PERSONAL PROTECTIVE EQUIPMENT AGAINST FALLS FROM A HEIGHT

- personal protective equipment shall only be used by a person trained and competent in its safe use.
- personal protective equipment must not be used by a person with medical condition that could affect the safety of the equipment user in normal and emergency use.
- a rescue plan shall be in place to deal with any emergencies that could arise during the work.
- it is forbidden to make any alterations or additions to the equipment without the manufacturer's prior written consent.
- any repair shall only be carried out by equipment manufacturer or his certified representative.
- personal protective equipment shall not be used outside its limitations, or for any purpose other than that for which it is intended.
- personal protective equipment should be a personal issue item.
- before use ensure about the compatibility of items of equipment assembled into a fall arrest system. Periodically check connecting and
 adjusting of the equipment components to avoid accidental loosening or disconnecting of the components.
- it is forbidden to use combinations of items of equipment in which the safe function of any one item is affected by or interferes with the safe function of another.
- before each use of personal protective equipment it is obligatory to carry out a pre-use check of the equipment, to ensure that it is in a
 serviceable condition and operates correctly before it is used.
- during pre-use check it is necessary to inspect all elements of the equipment in respect of any damages, excessive wear, corrosion, abrasion, cutting or incorrect acting, especially take into consideration:
 - in full body harnesses and belts buckles, adjusting elements, attaching points, webbings, seams, loops;
 - in energy absorbers attaching loops, webbing, seams, casing, connectors;
 - in textile lanyards or lifelines or guidelines rope, loops, thimbles, connectors, adjusting element, splices;
 - in steel lanyards or lifelines or guidelines cable, wires, clips, ferrules, loops, thimbles, connectors, adjusting elements;
 - in retractable fall arresters cable or webbing, retractor and brake proper acting, casing, energy absorber, connector;
 - in guided type fall arresters body of the fall arrester, sliding function, locking gear acting, rivets and screws, connector, energy absorber;
 - in connectors main body, rivets, gate, locking gear acting.
- after every12 months of utilization, personal protective equipment must be withdrawn from use to carry out periodical detailed inspection. The periodic inspection must be carried out by a competent person for periodic inspection. The periodic inspection can be carried out also by the manufacturer or his authorized representative.

In case of some types of the complex equipment e.g. some types of retractable fall arresters the annual inspection can be carried out only by the manufacturer or his authorized representative.

- regular periodic inspections are the essential for equipment maintenance and the safety of the users which depends upon the continued efficiency and durability of the equipment.
- during periodic inspection it is necessary to check the legibility of the equipment marking.
- it is essential for the safety of the user that if the product is re-sold outside the original country of destination the reseller shall provide instructions for use, for maintenance, for periodic examination and for repair in language of the country in which the product is to be used.

SafetyLiftinGear.com Unit R1D Rockingham Gate Poplar Way West Cabot Park Bristol BS11 OYW Tel: 0808 123 69 69 Fax: 0117 9381 602 sales@safetyliftingear.com

and which supervises the production of the equipment: APAVE SUDEUROPE SAS - 8 rue Jean-Jacques Vernazza -CS-60193 - 13322 MARSEILLE Cedex 16, France - No. 0082 TEL: (48 42) 680 20 83, FAX: (48 42) 680 20 93, www.protekt.com.pl

Notified body, at which the European certification was lissued PRODUCENT: PROTEKT, 93-403 LODZ, ul. Starorudzka 9, POLAND,

PERIODIC EXAMINATION AND REPAIR HISTORY REASON FOR DEFECTS NOTED, NAME AND SIGNATURE PERIODIC ENTRY PERIODIC EXAMINATION REPAIRS CARRIED OUT OF COMPETENT PERSON EXAMINATION OR REPAIR AND OTHER REVELANT INFORMATIONS NEXT DUE DATE

DAIE OF PUTIING INIO OPERATION DATE OF PURCHASE

USER NA

DATE

0

Z

3

4

REF. NUMBER SERIAL

VIDEIK	LEINGIA
NUMBER	DATE OF MANUF.
AME	

Ø14 mm

GUIDED-TYPE FALL ARRESTER ON FLEXIBLE ANCHORAGE LINE

WORKING ROPE

IT IS THE RESPONSIBILITY OF THE USER ORGANISATION TO PROVIDE THE IDENTITY CARD AND TO FILL IN THE DETAILS REQUIRED

THE IDENTITY CARD SHOULD BE FILLED IN BEFORE THE FIRST USE BY A COMPETENT PERSON. RESPONSIBLE INTHE USER ORGANIZATION FOR PROTECTIVE EQUIPMENT.

THE IDENTITY CARD SHOULD BE STORAGED DURING A WHOLE PERIOD OF EQUIPMENT UTILIZATION

DO NOT USE THE EQUIPMENT WITHOUT THE IDENTITY CARD.

ALL RECORDS IN THE IDENTITY CARD CAN BE FILLED IN ONLY BY A COMPETENT PERSON.

ANY INFORMATION ABOUT THE EQUIPMENT LIKE PERIODIC INSPECTIONS, REPAIRS, REASONS OF EQUIPMENTS WITHDRAWN FROM USE SHALL BE NOTED INTO THE IDENTITY CARD BY A COMPETENT PERSON.

DO NOT USE THE EQUIPMENT WITHOUT THE IDENTITY CARD. ALL RECORDS IN THE IDENTITY CARD CAN BE FILLED IN ONLY BY A COMPETENT PERSON.

THE IDENTITY CARD SHOULD BE STORAGED DURING A WHOLE PERIOD OF EQUIPMENT UTILIZATION.

ANY INFORMATION ABOUT THE EQUIPMENT LIKE PERIODIC INSPECTIONS, REPAIRS, REASONS OF EQUIPMENTS WITHDRAWN FROM USE SHALL BE NOTED INTO THE IDENTITY CARD BY A COMPETENT PERSON

THE IDENTITY CARD SHOULD BE FILLED IN BEFORE THE FIRST USE BY A COMPETENT PERSON. RESPONSIBLE INTHE USER ORGANIZATION FOR PROTECTIVE EQUIPMENT.

IT IS THE RESPONSIBILITY OF THE USER ORGANISATION TO PROVIDE THE IDENTITY CARD AND TO FILL IN THE DETAILS REQUIRED

PERIODIC EXAMINATION AND REPAIR HISTORY

DEFECTS NOTED,

REPAIRS CARRIED OUT

AND OTHER REVELANT INFORMATIONS

USER NAME

DATE OF PURCHASE

DATE

0

Z

3

4

SafetyLiftinGear.com

sales@safetyliftingear.com

Unit R1D Rockingham Gate Poplar Way

Tel: 0808 123 69 69 Fax: 0117 9381 602

West Cabot Park Bristol BS11 OYW

REASON FOR

ENTRY PERIODIC EXAMINATION

OR REPAIR

SERIAL NUMBER

DATE OF MANUF.

REF. NUMBER

LENGTH

DATE OF PUTTING INTO OPERATION

NAME AND SIGNATURE

OF COMPETENT PERSON

Notified body, at which the European certification was lissued

CS-60193 - 13322 MARSEILLE Cedex 16, France - No. 0082

PRODUCENT: PROTEKT, 93-403 LODZ, ul. Starorudzka 9, POLAND,

TEL: (48 42) 680 20 83, FAX: (48 42) 680 20 93, www.protekt.com.pl

and which supervises the production of the equipment:

APAVE SUDEUROPE SAS - 8 rue Jean-Jacques Vernazza -

PERIODIC

EXAMINATION

NEXT DUE DATE

GUIDED-TYPE FALL ARRESTER ON FLEXIBLE ANCHORAGE LINE WORKING ROPE Ø14 mm



Y CARI

IT IS THE RESPONSIBILITY OF THE USER ORGANISATION TO PROVIDE THE IDENTITY CARD AND TO FILL IN THE DETAILS REQUIRED THE IDENTITY CARD SHOULD BE FILLED IN BEFORE THE FIRST USE BY A COMPETENT PERSON. RESPONSIBLE INTHE USER ORGANIZATION FOR PROTECTIVE EQUIPMENT. ANY INFORMATION ABOUT THE EQUIPMENT LIKE PERIODIC INSPECTIONS, REPAIRS, REASONS OF EQUIPMENTS WITHDRAWN FROM USE SHALL BE NOTED INTO THE IDENTITY CARD BY A COMPETENT PERSON. THE IDENTITY CARD SHOULD BE STORAGED DURING A WHOLE PERIOD OF EQUIPMENT UTILIZATION DO NOT USE THE EQUIPMENT WITHOUT THE IDENTITY CARD.

ALL RECORDS IN THE IDENTITY CARD CAN BE FILLED IN ONLY BY A COMPETENT PERSON.

GUIDED-TYPE FALL ARRESTER ON FLEXIBLE ANCHORAGE LINE

ROPE GRAB AC 012

SERIAL NUMBER	DATE OF MANUF.
USER NAME	
	DATE OF PUTTING INTO OPERATION
DATE OF PURCHASE	

	Periodic examination and repair history						
	DATE	REASON FOR ENTRY PERIODIC EXAMINATION OR REPAIR	DEFECTS NOTED, REPAIRS CARRIED OUT AND OTHER REVELANT INFORMATIONS	NAME AND SIGNATURE OF COMPETENT PERSON	PERIODIC EXAMINATION NEXT DUE DATE		
1							
2							
3							
4							

DEDICIDIC EVANAINIATIONI AND DEDAID LIIOTODV

SafetyLiftinGear.com Unit R1D Rockingham Gate Poplar Way West Cabot Park Bristol BS11 OYW Tel: 0808 123 69 69 Fax: 0117 9381 602 sales@safetyliftingear.com

Notified body, at which the European certification was lissued and which supervises the production of the equipment: APAVE SUDEUROPE SAS - 8 rue Jean-Jacques Vernazza -CS-60193 - 13322 MARSEILLE Cedex 16, France - No. 0082 PRODUCENT: PROTEKT, 93-403 LODZ, ul. Starorudzka 9, POLAND, TEL: (48 42) 680 20 83, FAX: (48 42) 680 20 93, www.protekt.com.pl **ROPE GRAB AC 012**

SERIAL NUMBER	DATE OF MANUF.
USER NAME	
	DATE OF PUTTING INTO OPERATION
DATE OF PURCHASE	

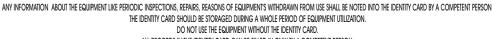
IDAIE OF FUICOAJE

PERIODIC EXAMINATION AND REPAIR HISTORY REASON FOR DEFECTS NOTED, NAME AND SIGNATURE PERIODIC

	DAIE	ENTRY PERIODIC EXAMINATION OR REPAIR	REPAIRS CARRIED OUT AND OTHER REVELANT INFORMATIONS	OF COMPETENT PERSON	Examination Next due date
1					
2					
3					
4					

SafetyLiftinGear.com Unit R1D Rockingham Gate Poplar Way West Cabot Park Bristol BS11 OYW Tel: 0808 123 69 69 Fax: 0117 9381 602 sales@safetyliftingear.com

Notified body, at which the European certification was lissued and which supervises the production of the equipment: APAVE SUDEUROPE SAS - 8 rue Jean-Jacques Vernazza -CS-60193 - 13322 MARSEILLE Cedex 16, France - No. 0082 PRODUCENT: PROTEKT, 93-403 LODZ, ul. Starorudzka 9, POLAND, TEL: (48 42) 680 20 83, FAX: (48 42) 680 20 93, www.protekt.com.pl



ALL RECORDS IN THE IDENTITY CARD CAN BE FILLED IN ONLY BY A COMPETENT PERSON

IT IS THE RESPONSIBILITY OF THE USER ORGANISATION TO PROVIDE THE IDENTITY CARD AND TO FILL IN THE DETAILS REQUIRED

THE IDENTITY CARD SHOULD BE FILLED IN BEFORE THE FIRST USE BY A COMPETENT PERSON. RESPONSIBLE INTHE USER ORGANIZATION FOR PROTECTIVE EQUIPMENT

GUIDED-TYPE FALL ARRESTER ON FLEXIBLE ANCHORAGE LINE